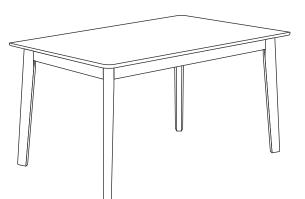
BALFOUR DINING TABLE ASSEMBLY INSTRUCTIONS





IMPORTANT FOR DOMESTIC USE ONLY PLEASE READ BEFORE YOU CONTINUE FURTHER

THE PRODUCT YOU HAVE PURCHASED WILL GIVE YOU MANY YEARS OF SERVICE IF YOU FOLLOW THE GUIDELINES FOR ITS SAFE ASSEMBLY AND PERIODIC MAINTENANCE AND CLEANING.

ASSEMBLE ON A SOFT CLEAN SURFACE.

DO NOT USE ANY TOOLS OTHER THAN THOSE SHOWN.

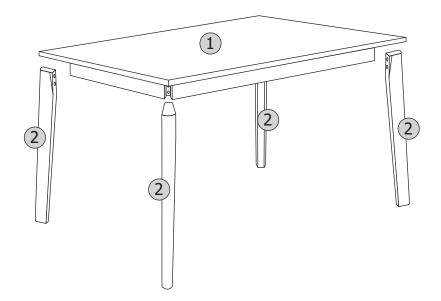
ANY SPANNERS OR ALLEN KEYS REQUIRED ARE INCLUDED WITH THE FITTINGS KIT.

DO NOT FOR ANY REASON USE A POWER TOOL TO ASSEMBLE THIS PRODUCT. ITS USE WILL INVALIDATE ANY CLAIM YOU MAY HAVE AND COULD MAKE THIS PRODUCT UNSAFE.

DEPENDING ON THE AMOUNT OF USE THIS PRODUCT RECEIVES IT MAY BE NECESSARY TO TIGHTEN UP THE FIXINGS FROM TIME TO TIME. THIS IS COMPLETELY NORMAL FOR ANY FLAT PACK FURNITURE. **DO NOT OVERTIGHTEN FIXINGS.**

THE SURFACE OF THIS ITEM IS NOT HEAT RESISTANT. ALWAYS USE A PLACE MAT UNDER HOT OR COLD ITEMS TO PREVENT MARKING.

PLEASE CHECK THAT YOU HAVE ALL THE PARTS LISTED BEFORE YOU START ASSEMBLING. IF YOU DO FIND THAT SOMETHING IS MISSING, DO NOT CONTINUE ASSEMBLY. PLEASE CONTACT YOUR SUPPLIER IMMEDIATELY.

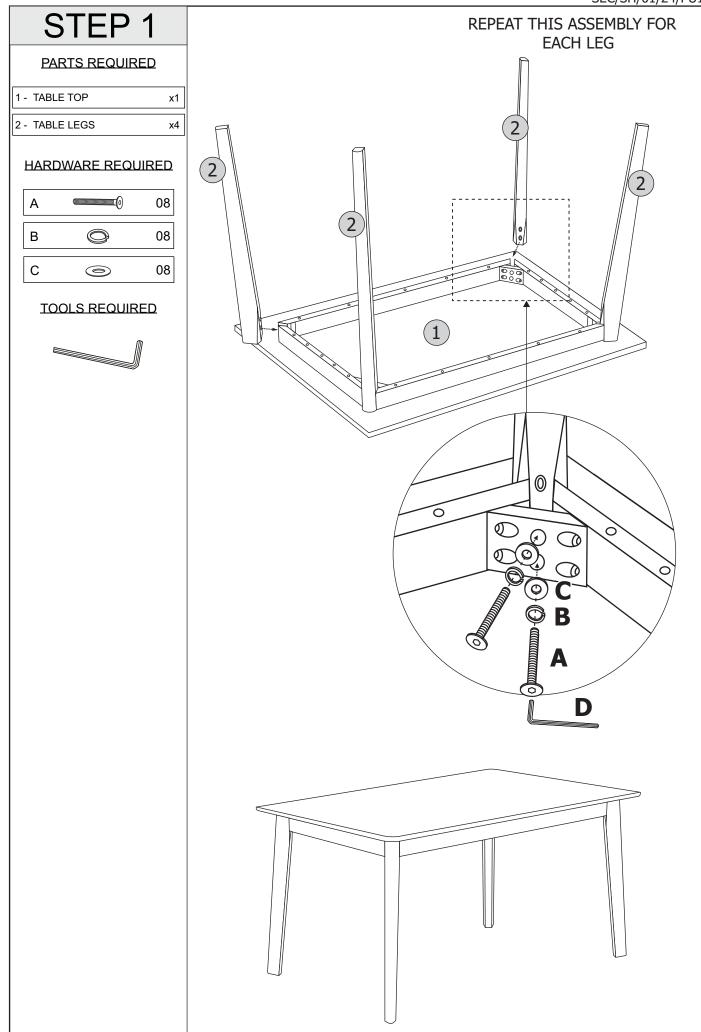


PART LIST

Part Number	Part Code	Part Description	<u>Quantity</u>	<u>Carton</u>
1	S400-401-296-PU1-01T	Table Top	1	1/1
2	S400-401-296-PU1-02T	Table Legs	4	1/1

HARDWARE LIST

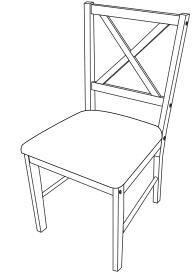
No.	Part Name		Qty	Carton
А	M6 x 60mm JCBC		8	1
В	Spring Washer M6 x 13mm	Ô	8	1
С	Flat Washer M6 x 18mm	0	8	1
D	Allen Key M4 x 65mm		1	1



BALFOUR DINING CHAIR ASSEMBLY INSTRUCTIONS









IMPORTANT FOR DOMESTIC USE ONLY PLEASE READ BEFORE YOU CONTINUE FURTHER

THE PRODUCT YOU HAVE PURCHASED WILL GIVE YOU MANY YEARS OF SERVICE IF YOU FOLLOW THE GUIDELINES FOR ITS SAFE ASSEMBLY AND PERIODIC MAINTENANCE AND CLEANING.

ASSEMBLE ON A SOFT CLEAN SURFACE.

DO NOT USE ANY TOOLS OTHER THAN THOSE SHOWN.

ANY SPANNERS OR ALLEN KEYS REQUIRED ARE INCLUDED WITH THE FITTINGS KIT.

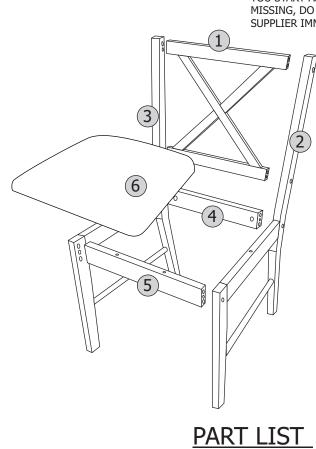
DO NOT FOR ANY REASON USE A POWER TOOL TO ASSEMBLE THIS PRODUCT. ITS USE WILL INVALIDATE ANY CLAIM YOU MAY HAVE AND COULD MAKE THIS PRODUCT UNSAFE.

DEPENDING ON THE AMOUNT OF USE THIS PRODUCT RECEIVES IT MAY BE NECESSARY TO TIGHTEN UP THE FIXINGS FROM TIME TO TIME. THIS IS COMPLETELY NORMAL FOR ANY FLAT PACK FURNITURE. DO NOT OVERTIGHTEN FIXINGS.

FOR CLEANING, YOU MAY USE A DAMP CLOTH (NOT WET). DO <u>NOT USE</u> POLISH, DETERGENT OR CHEMICAL CLEANERS.

THE SURFACE OF THIS ITEM IS NOT HEAT RESISTANT. ALWAYS USE A PLACE MAT UNDER HOT OR COLD ITEMS TO PREVENT MARKING.

PLEASE CHECK THAT YOU HAVE ALL THE PARTS LISTED BEFORE YOU START ASSEMBLING. IF YOU DO FIND THAT SOMETHING IS MISSING, DO NOT CONTINUE ASSEMBLY. PLEASE CONTACT YOUR SUPPLIER IMMEDIATELY.



Part Number	Part Code	Part Description	Quantity	<u>Carton</u>
1	S400-401-296-PU1-01C	Chair Back	4	1/1
2	S400-401-296-PU1-02C	Leg Frame (Right)	4	1/1
3	S400-401-296-PU1-03C	Leg Frame (Left)	4	1/1
4	S400-401-296-PU1-04C	Back Stretcher	4	1/1
5	S400-401-296-PU1-05C	Front Stretcher	4	1/1
6	S400-401-296-PU1-06C	Cushion Seat	4	1/1

HARDWARE LIST

No.	Part Name		Qty	Carton
Α	Barrel Nut	œ₽	32	1
В	M6 x 60mm JCBC		32	1
С	Spring Washer M6 x 13mm	Q	32	1
D	Flat Washer M6 x 13mm	0	32	1
E	M4 x 32mm CSK Screw	Summer	16	1
F	Wood Dowel 8 x 30mm		48	1
G	Allen Key M4 x 65mm		1	1
Н	Plastic Screwdriver		1	1

