MALVERN 3 DOOR WARDROBE ASSEMBLY INSTRUCTIONS



IMPORTANT FOR DOMESTIC USE ONLY PLEASE READ BEFORE YOU CONTINUE FURTHER

THE PRODUCT YOU HAVE PURCHASED WILL GIVE YOU MANY YEARS OF SERVICE IF YOU FOLLOW THE GUIDELINES FOR ITS SAFE ASSEMBLY AND PERIODIC MAINTENANCE AND CLEANING.

ASSEMBLE ON A SOFT CLEAN SURFACE.

DO NOT USE ANY TOOLS OTHER THAN THOSE SHOWN.

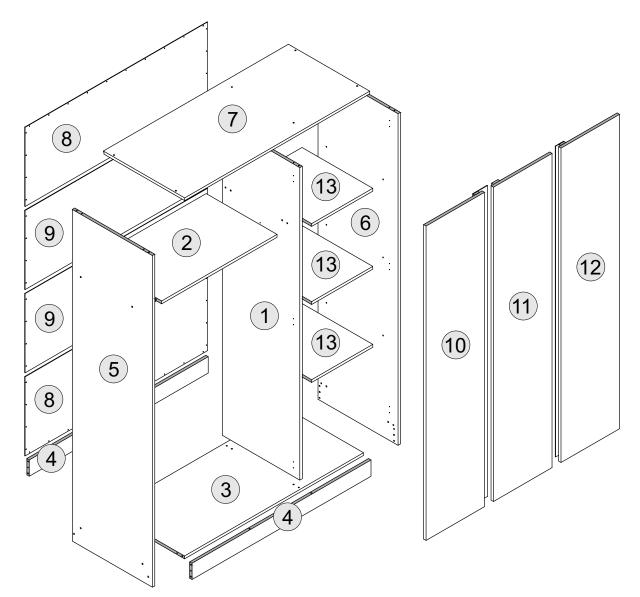
ANY SPANNERS OR ALLEN KEYS REQUIRED ARE INCLUDED WITH THE FITTINGS KIT.

DO NOT FOR ANY REASON USE A POWER TOOL TO ASSEMBLE THIS PRODUCT. ITS USE WILL INVALIDATE ANY CLAIM YOU MAY HAVE AND COULD MAKE THIS PRODUCT UNSAFE.

DEPENDING ON THE AMOUNT OF USE THIS PRODUCT RECEIVES IT MAY BE NECESSARY TO TIGHTEN UP THE FIXINGS FROM TIME TO TIME. THIS IS COMPLETELY NORMAL FOR ANY FLAT PACK FURNITURE. <u>DO NOT OVERTIGHTEN FIXING.</u>

FOR CLEANING, YOU MAY USE A DAMP CLOTH (NOT WET) DO NOT USE POLISH, DETERGENT OR CHEMICAL CLEANERS.

THE SURFACE OF THIS ITEM IS NOT HEAT RESISTANT. ALWAYS USE A PLACE MAT UNDER HOT OR COLD ITEMS TO PREVENT MARKING.

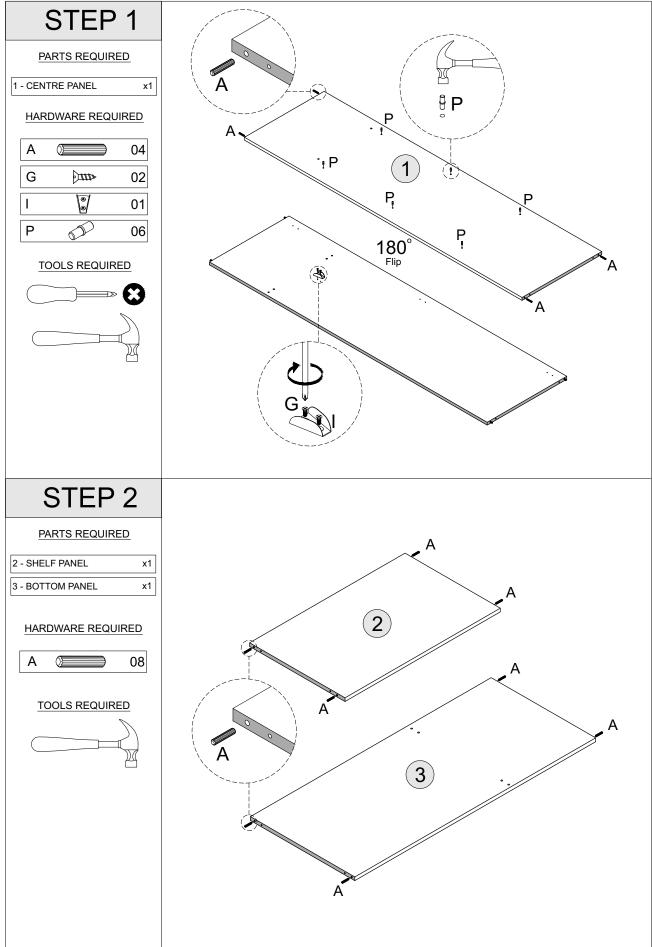


PART LIST

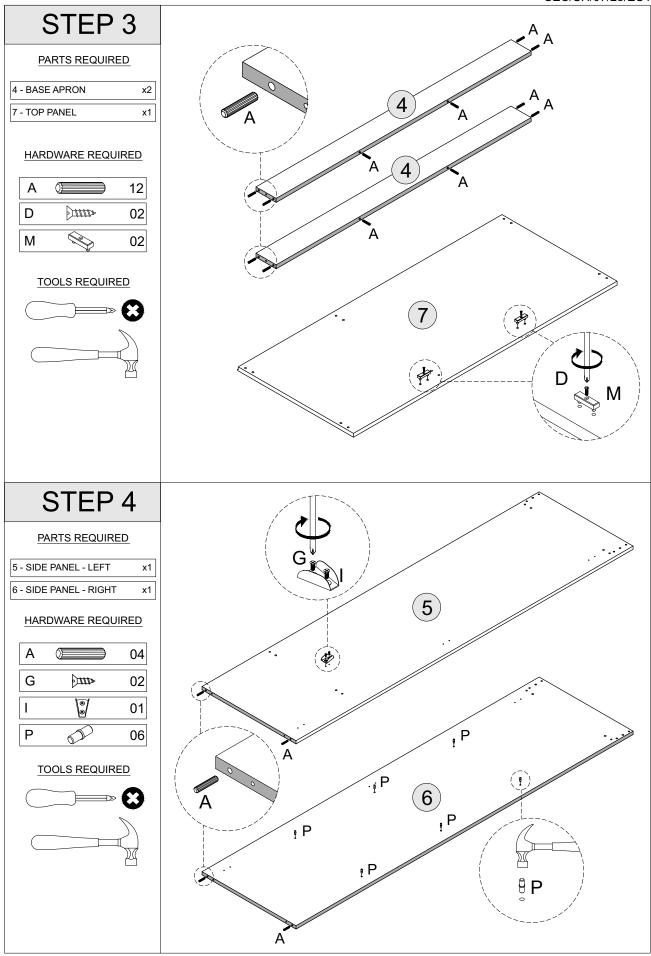
Part Number	Part Code	Part Description	Quantity	Carton
1	S100-101-195-EU1-01	Centre Panel	1	1/3
2	S100-101-195-EU1-02	Shelf Panel	1	2/3
3	S100-101-195-EU1-03	Bottom Panel	1	2/3
4	S100-101-195-EU1-04	Base Apron	2	3/3
5	S100-101-195-EU1-05	Side Panel - Left	1	1/3
6	S100-101-195-EU1-06	Side Panel - Right	1	1/3
7	S100-101-195-EU1-07	Top Panel	1	2/3
8	S100-101-195-EU1-08	Back Panel 1	2	2/3
9	S100-101-195-EU1-09	Back Panel 2	2	2/3
10	S100-101-195-EU1-10	Door - Left	1	3/3
11	S100-101-195-EU1-11	Door - Centre	1	3/3
12	S100-101-195-EU1-12	Door - Right	1	3/3
13	S100-101-195-EU1-13	Small Shelf Panel	3	2/3

HARDWARE LIST

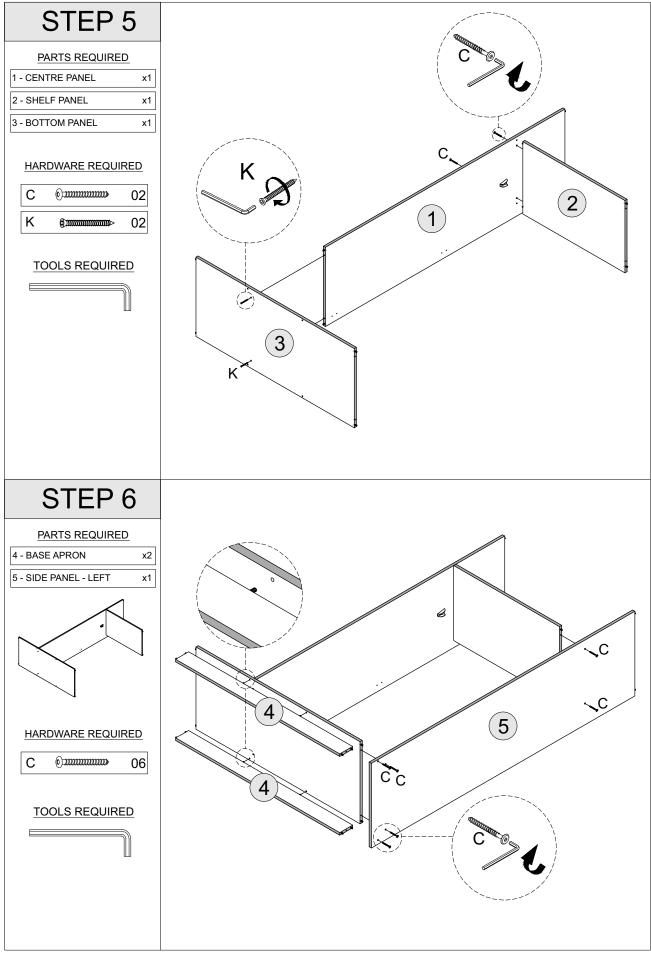
А		DOWEL 6 X 30MM	28 PCS
в		ALLEN KEY	1 PC
С	()) ())	BOLT M6 X 50MM	12 PCS
D	- COLOR	SCREW M3.5 X 16MM	26 PCS
Е		TACK	52 PCS
F		PLASTIC FOOT	6 PCS
G		SCREW M3.5 X 12MM	4 PCS
н		TAPPING SCREW M8 X 12MM	18 PCS
I	0	HANGING RAIL SUPPORT	2 PCS
J		HANGING RAIL	1 PC
к		SCREW M6 X 50MM	8 PCS
L		PLASTIC H STRIP	3 PCS
м	A start of the	PVC STOPPER	2 PC
N	REF CON	HINGES 7/8	6 PCS
0		HINGES 5/8	3 PCS
Р	1	SHELF SUPPORT	12 PCS
Q		ANTI - TIP STRAP	2 PCS
R		SCREW M4 X 16MM	2 PCS

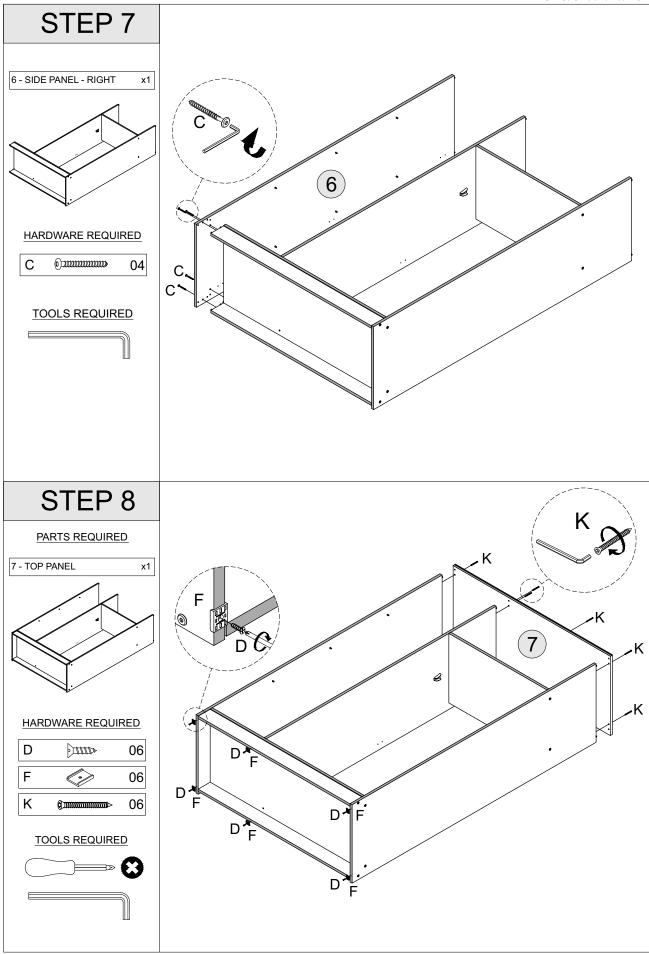


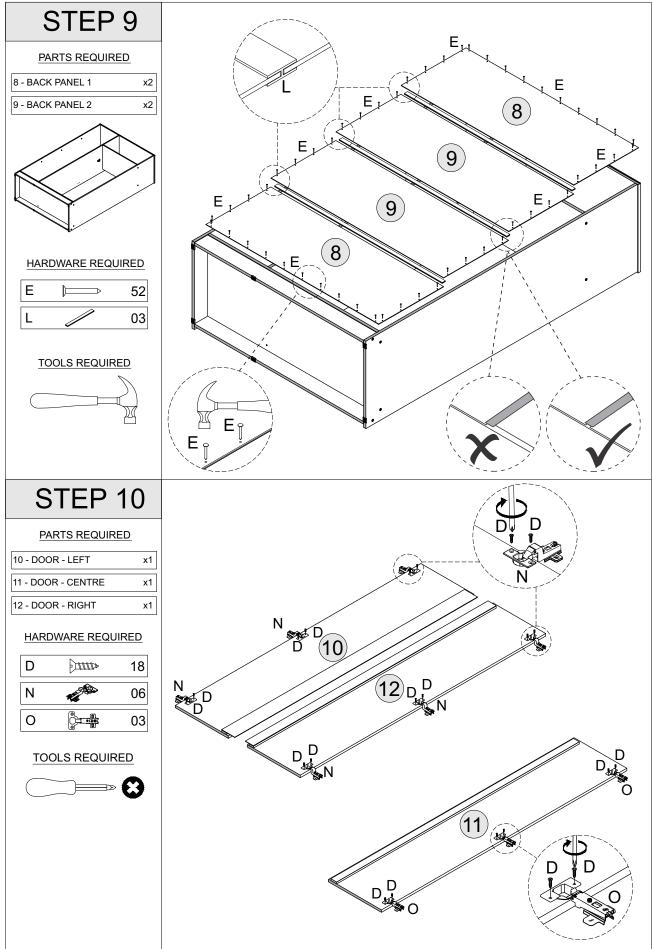
SEC/SH/07/23/EU1



Page 05







SEC/SH/07/23/EU1

